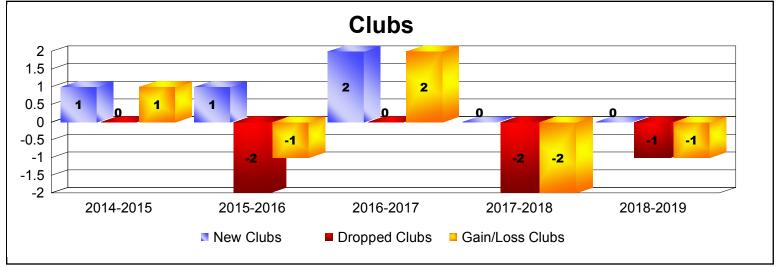
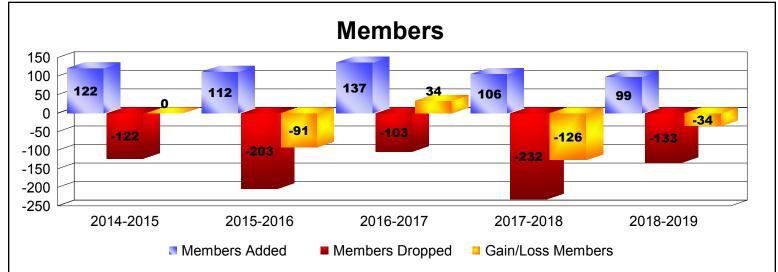
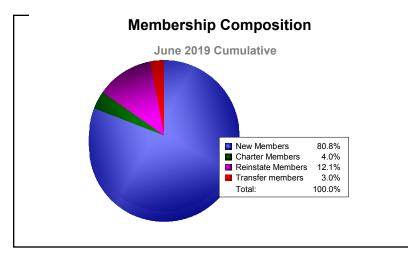
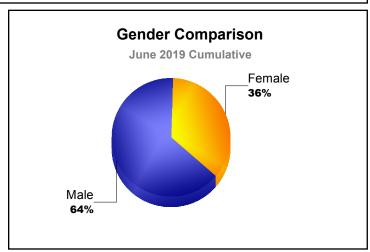
District 11 A1 As of June 2019 Cumulative

Year	New Clubs	Dropped Clubs	Gain/ Loss Clubs	New Members	Charter Members	Reinstate Members	Transfer Members	Total Member Added	Total Members Dropped	Gain/ Loss Members
2014-2015	1	0	1	87	24	8	3	122	-122	0
2015-2016	1	-2	-1	70	31	8	3	112	-203	-91
2016-2017	2	0	2	86	40	8	3	137	-103	34
2017-2018	0	-2	-2	66	5	16	19	106	-232	-126
2018-2019	0	-1	-1	80	4	12	3	99	-133	-34
Average	1	-1	0	78	21	10	6	115	-159	-43









MBR0065 Page 1 of 1 10/3/2019 3:11:12PM